80% in Every Community Conference & 2020 NCCRT Annual Meeting

Equity, Healing, Unity: Together we can reach 80% in Every Community November 16 & 17, 2020







Join the Conversation on Twitter: @NCCRTnews @RichWender

#80inEveryCommunity #NCCRT2020

Get Engaged!

• Download the Annual Meeting Guide!

- https://nccrt.org/event/2020-annual-meeting/



- Engage on social media!
 - Share your photos and meeting highlights using #NCCRT2020 and #80inEveryCommunity.



Instant Reactions!



slido

- Ask questions through Cvent during sessions
- Use Slido to answer polls, share instant reactions and comments!
- Open <u>www.sli.do</u> and enter meeting code: nccrt2020





Bronze Sponsors







PremierMedicalAssociates.com

Building Better Care

member of the

Allegheny

Health Network

Bruce Waldholtz, MD R MD Friends

Richard Wender,









AMY MANELA

Linda Gaul, PhD

Mary Doroshenk, MA











The 2021 80% in Every Community National Achievement Awards

Nominate yourself or a partner by November 20th. www.nccrt.org/awards

WE WANT TO WELCOME SURVIVORS



@NCCRTnews | #80inEveryCommunity | #NCCRT2020

EQUITY– UNITY – HEALING

Richard C. Wender, MD Chair, Family Medicine and Community Health University of Pennsylvania Chair, National Colorectal Cancer Roundtable







Join the Conversation on Twitter: @NCCRTnews @RichWender

#80inEveryCommunity #NCCRT2020

THE UNIQUENESS OF OUR TIME



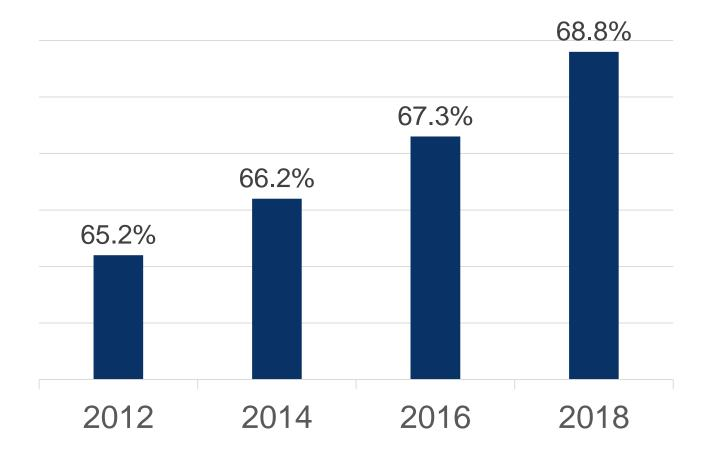




REFLECTING ON OUR PROGRESS

BRFSS MEASURES





9.3 million

more people up to date with screening

@NCCRTnews | #80inEveryCommunity | #NCCRT2020

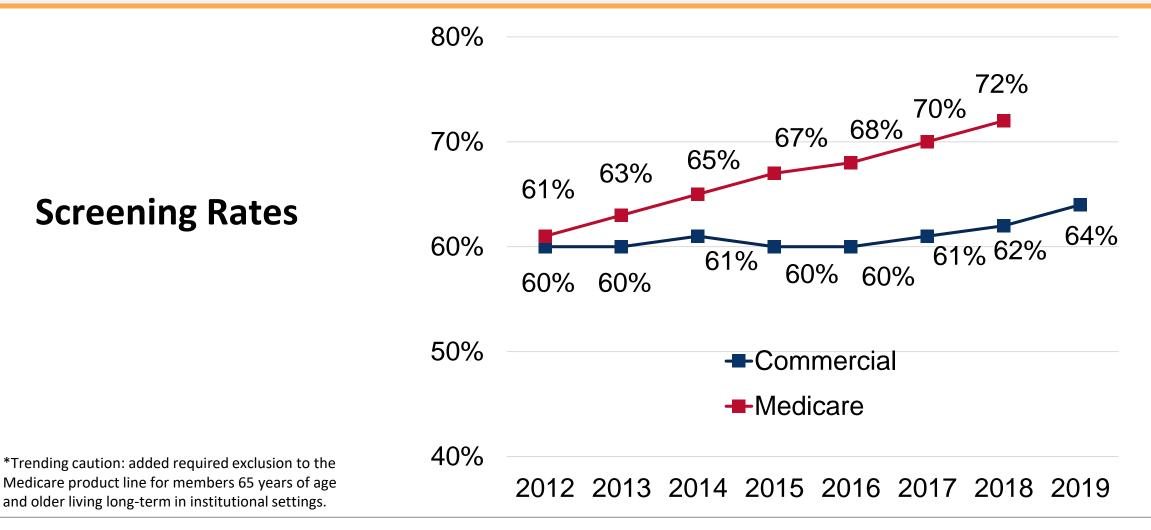
NHIS DATA

Up To Date

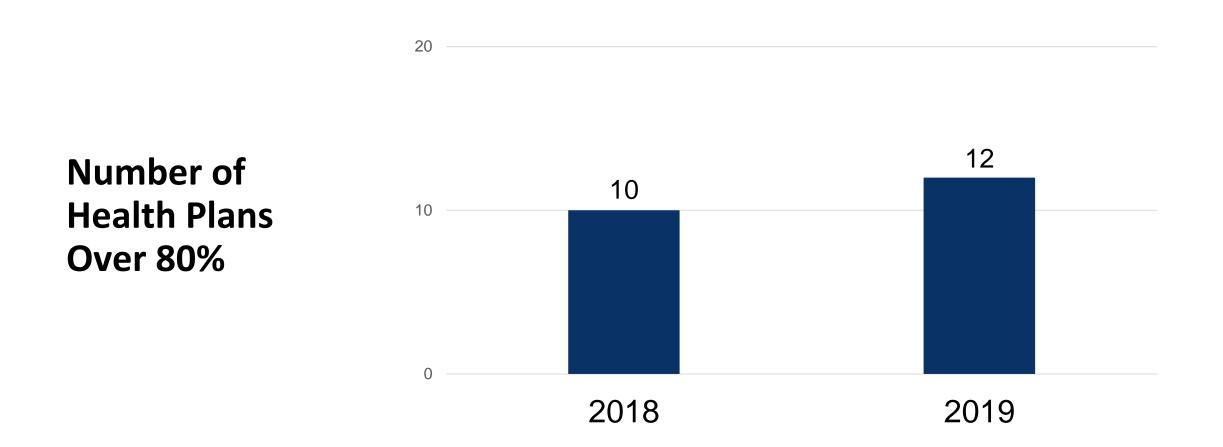
66.8% 63.2% 59.4% 58.9% 53.0% 46.0% 42.7% 37.0% **Screening Rates** 50-75 Years

2000 2003 2005 2008 2010 2013 2015 2018

HEDIS MEASURES

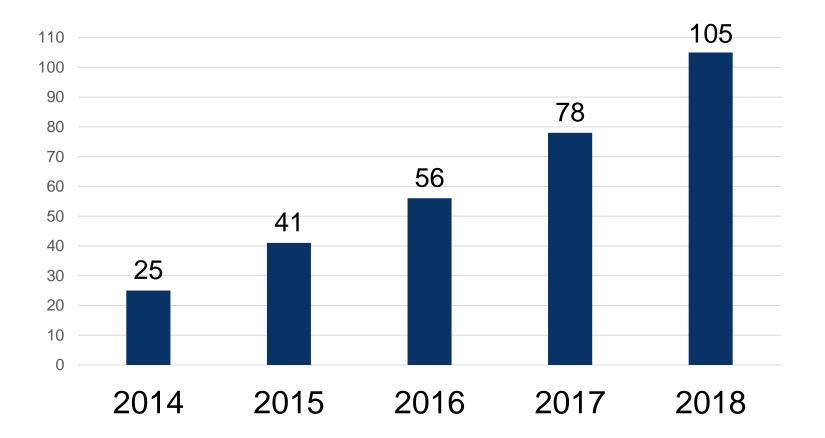


COMMERCIAL PLANS THAT REACHED 80%

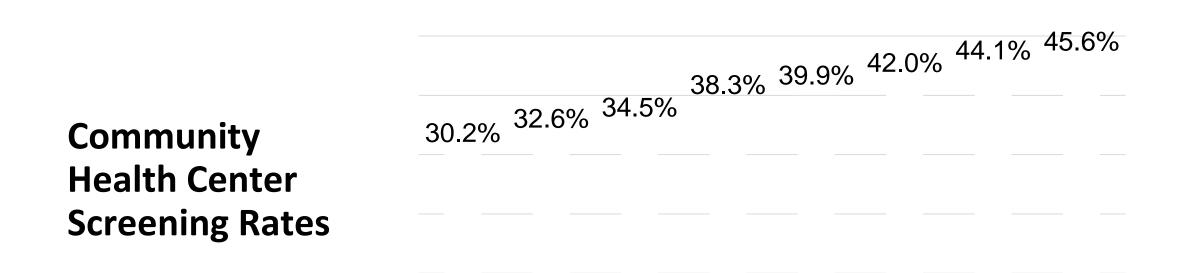


HEDIS, NCQA

Number of Medicare Plans Over 80%

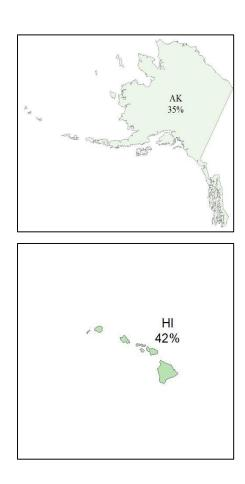


UDS MEASURES

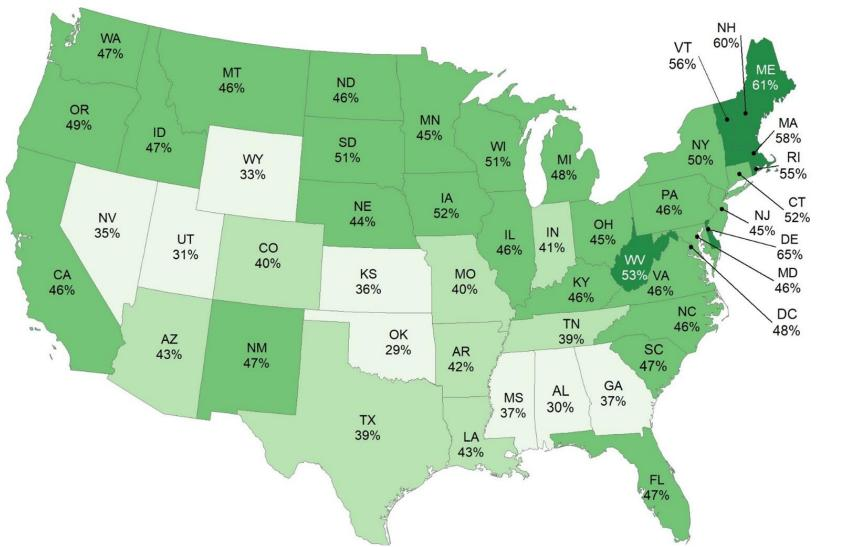


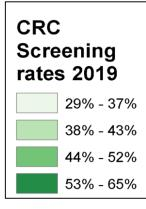
2012 2013 2014 2015 2016 2017 2018 2019

2019 UDS Colorectal Cancer

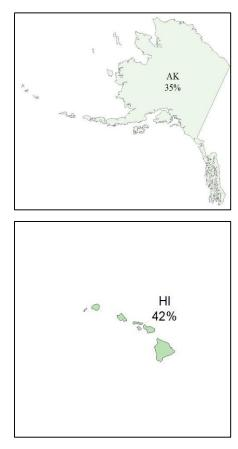


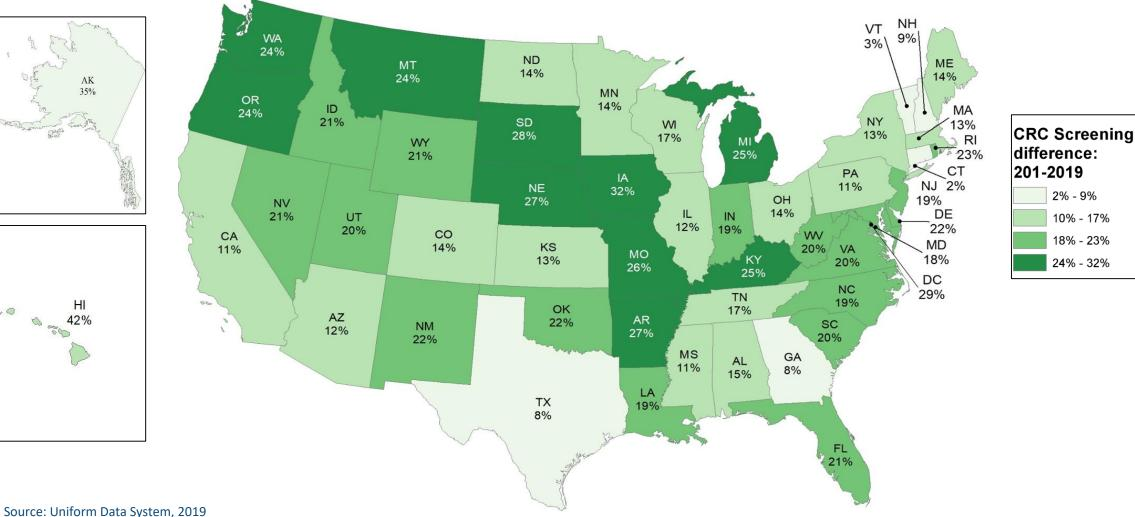
Source: Uniform Data System, 2019





Colorectal Cancer Rate Improvement: 2012 – 2019 UDS



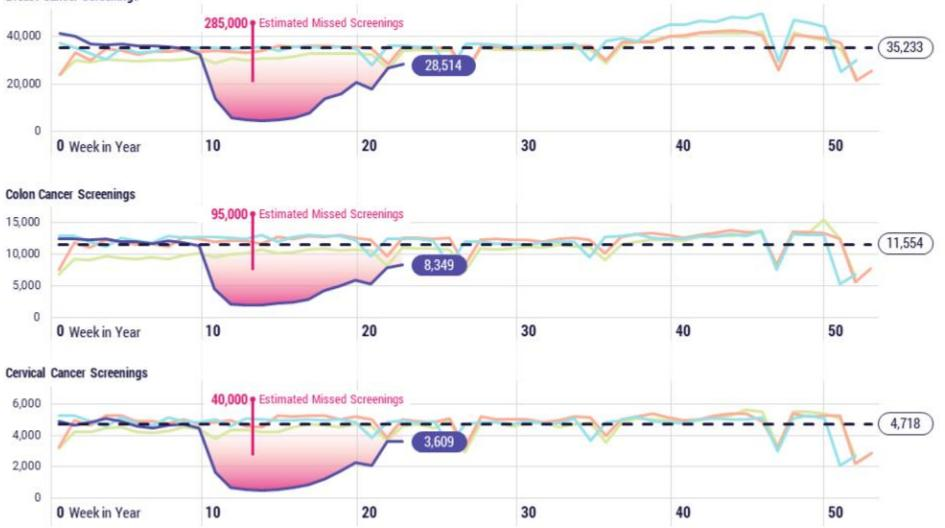


ACKNOWLEDGING CHALLENGES

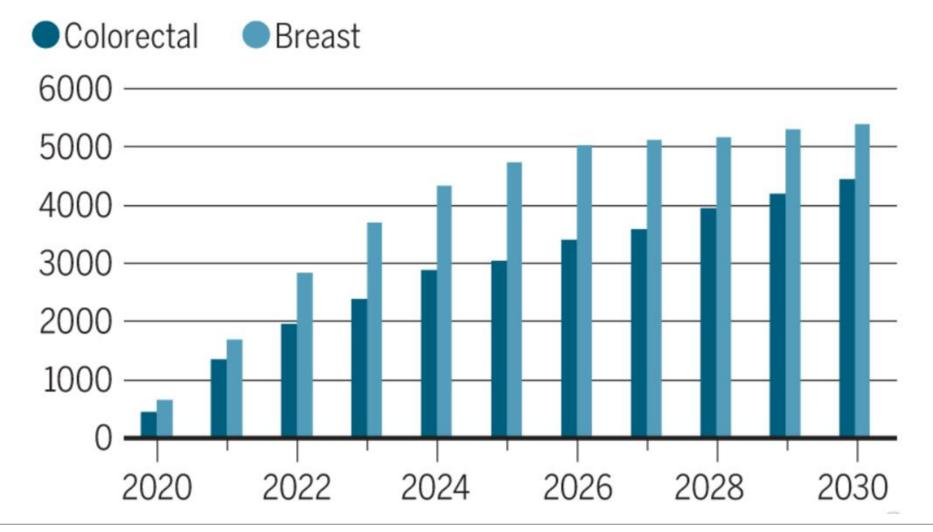
Cancer Screenings in the U.S.

--- 2020 --- 2019 --- 2018 --- 2017 --- Mean Weekly Screening Volume 2017-Jan 19, 2020

Breast Cancer Screenings



Modeled cumulative excess deaths from colorectal and breast cancers, 2020 to 2030*



@NCCRTnews | #80inEveryCommunity | #NCCRT2020

https://science.sciencemag.org/content/368/6497/1290 25 (DATA) NATIONAL CANCER INSTITUTE

Implications of COVID-19: New, Old, and Growing



EMBRACING THE CHALLENGES AHEAD

WORKING IN NEW WAYS

80% IN EVERY COMMUNITY STRATEGIC PLAN



The 80% in Every Community Strategic Plan (2020-2024) provides a focused, action-oriented roadmap for stakeholders, collaborators, and cross-sectored partners. Partners are committed to achieving the shared goal of reaching and exceeding 80% colorectal cancer screening rates in communities across the nation. The plan provides a variety of recommended activities that all stakeholders can use to help define, prioritize, and accomplish their goals.

The strategic plan's problem statement, vision, desired impacts, and enduring core values are defined below. The following pages outline four strategic areas of focus, the defining characteristics of 80% communities, recommended activities, expected results, and the overall outcomes of each strategy.





JUNE 2020 SNAPSHOT: IMPLICATIONS OF THE COVID-19 PANDEMIC ON COLORECTAL CANCER SCREENING

The <u>direct impact from COVID-19</u> on the US is devastating, with over 2.6 million reported cases and more than 129,000 deaths as of June 30, 2020. However, the larger health-related consequences from the COVID-19 pandemic will certainly not end there and we face a challenging battle ahead in our efforts to prevent and screen for cancer and other diseases. In the early stages of the COVID-19 pandemic, the <u>Centers for Medicare & Medicaid Services</u>, the American Cancer Society, and <u>gastroenterology associations</u> made a recommendation to delay all non-urgent procedures. The following snapshot depicts the challenges ahead due to delays in screening and missed diagnoses of colorectal cancer.



90% ↓ drop in colonoscopies and biopsies by mid-April compared to same period in 2019 18,800 estimated missed or delayed diagnoses of CRC from early March through early June

1.7M missed colonoscopies trom CRC over next decade

LEADING THROUGH EMPATHY

- Be Inclusive
- Listen Humbly
- Involve the Community
- Be Nimble



COMING TOGETHER - OUR MOST IMPORTANT WORK



HEALING OUR COMMUNITIES







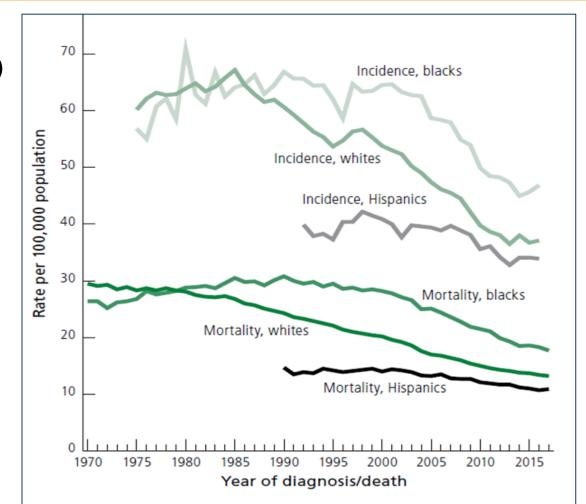
TRENDS IN COLORECTAL CANCER

Trends in Colorectal Cancer Incidence (1975-2016) and Mortality (1970-2017) Rates by Race, US

Source: Colorectal Cancer Facts & Figures 2020-2022

Rates are age adjusted to the 2000 US standard population. Incidence rates are adjusted for reporting delays and exclude appendix. White and black race are not mutually exclusive from Hispanic ethnicity.

Source: Incidence - SEER program, 2019. Mortality - NCHS, 2019. ©2020, American Cancer Society, Inc., Surveillance Research



THE USPSTF RECOMMENDS SCREENING FOR COLORECTAL CANCER IN ADULTS AGES 45 TO 49 YEARS

QUESTIONS & DISCUSSION

DR. WENDER'S SONG!

EQUITY– UNITY – HEALING

Richard C. Wender, MD Chair, Family Medicine and Community Health University of Pennsylvania Chair, National Colorectal Cancer Roundtable







Join the Conversation on Twitter: @NCCRTnews @RichWender

#80inEveryCommunity #NCCRT2020

80% in Every Community Conference & 2020 NCCRT Annual Meeting

Equity, Healing, Unity: Together we can reach 80% in Every Community November 16 & 17, 2020







Join the Conversation on Twitter: @NCCRTnews @RichWender

#80inEveryCommunity #NCCRT2020